

How-To Guide to MyDrive







Index

Security Disclosure & Technical Assistance	. 2
How to Login	. 3
How to Upload Files	. 5
How to Delete Files	. 8
How to Share Files	. 9
How to View and Edit Share Settings	14
How to View Your MyDrive Webpage	17





Security Disclosure

Please note that content shared via "My Student Web Folder" or "My Faculty Web Folder" within MyDrive is considered **public**; meaning content is visible to anyone in the world.

Students with questions regarding appropriate content sharing should contact their professor or the NOVA Student Handbook, Code of Conduct for guidance. Faculty are encouraged to contact their Division Dean or Human Resources.

Helpful Notes:

Chrome, Firefox and Safari web browsers are recommended.

If you experience technical issues logging in or while using MyDrive, please contact the IT Help Desk at <u>ithelpdesk@nvcc.edu</u>.





How to Login to MyDrive

STUDENT & FACULTY LOGIN STEPS

- 1. Open your web browser and go to https://MyDrive.nvcc.edu
- 2. Enter your MyNOVA username (ex: abc1234567) and password, then click the Sign in to MyDrive button.

* Note: Please be sure to use your MyNOVA user ID, NOT your full college email address (<u>user@email.vccs.edu</u>):

NOVA Northern Virginia Community College	Home 🕥
File Sharing System Sign in using your MyNOVA Account. DO NOT use your VCCS email address as your username! All files (including web sites and applications) will be deleted automatically after 365 days of inactivity. For security purposes, NOVA reserves the right to delete files and documents at its own discretion without prior notice to users.	Image: state of the

Once you have successfully logged in, you will see the NOVA MyDrive home page:



Northern Virgini Community Colleg MyDRIVE File Sharing System	a He	ome Account My Sh	ared Files My S	tudent Site My Faculty Sit	te ∩
File Manager	A				
The Home	C C Check All Delete C Rename	New Folder		€≋ Zip Show 10	nzip
 My Shared Files My Student Site 	Name	Lî Type	↓↑ Size	Date (Eastern Standard↓↑ Time)	
My Faculty Site	- My Home Folder -	folder		1/3/2023 9:11 AM	Þ
C+ Logout	My Faculty Web Folder	folder		1/3/2023 11:15 AM 1/3/2023 8:31 AM	Þ
	Showing 1 to 3 of 3 entries	Only NOVA Staff will sents will see this folde		Previous 1	Next
English	Home	Account My Shared File	es 8		

Important Information:

- Both Students and Faculty will see "- *My Home Folder* -" in the explorer window. This folder can be used as a temporary storage location for your files. Files can be shared from within this folder, just as you would with Google Drive or Dropbox. Files will be automatically deleted from this folder if not accessed within 365 days.
- **Students** will not see "*My Faculty Web Folder*" in the explorer window in the middle of the screen.
- Faculty will likely not see "My Student Web Folder" in the explorer window in the middle of the screen.
- Both Students and Faculty will see "My Student Site" and "My Faculty Site" (under "File Manager" and at the top of the page).
- Students who click on "My Faculty Site" will receive a "403 Forbidden" error. This can be ignored.
- **Faculty** who click on *"My Student Site"* will likely also receive a *"403 Forbidden"* error. This can be ignored.
- Uploads to "My Student Web Folder" will be automatically deleted after a period of 1 year.
- Uploads to "My Faculty Web Folder" will be automatically deleted after a period of 3 years.





How to Upload Files to MyDrive

1. Select either the "- My Home Folder –" or "My {Faculty or Student} Web Folder" in the center of the MyDrive Home Page.

File Manager	A				
Home	🗘 🖬 🕑 Check All 💼 Delete 🗭 Rename 💼 New Folder			€ž Zip	nzip
Account	Q Filter	G Find		Show 10	~
My Student Site	Name	↓î Туре	Size 🗐 Date (Eastern Standa	ard Time) 🄱	
My Faculty Site	- My Home Folder -	folder	1/3/20	023 10:27 AM	Þ
Logout	My Faculty Web Folder	folder	1/3/20	023 10:27 AM	Þ
	My Student Web Folder	folder	1/3/20	023 10:27 AM	₽

2. Click the Add files button OR drag & drop the files anywhere on the page using Firefox, Chrome or Safari.



File Manager	↑ - My Home Folder -			
Home	🗘 🖾 🕑 Check All 💼 Dele	te 🕑 Rename 🗎 New Folder		€ Zip ✓ Unzi
My Shared Files	Q Filter		G Find	\$ Show 10
My Student Site	Name		↓î Туре	Date (Eastern Standard Time) ↓↑
My Faculty Site	🧾 Go Up One Folder		up	
◆ Logout	Showing 0 to 0 of 0 entries			Previous N
	+ Add files + Add Folder	Start Upload Cancel	S Clear	Upload Drag & Drop on 😜 🥭 🧔

3. The file will appear below the Add Files section. To initiate the upload, click **Start Upload** or **Start**.

NOVA Northern Virgin Community Colle MyDRIVE File Sharing System	ge	Home	Account	My Shared Files	My Student Site	My Faculty Site	n
I File Manager	↑ - My Home Folder -						
Home	Z					🕃 Zip 🖌 Unzip	
My Shared Files		Find				Show 10	•
 My Student Site My Faculty Site 	Name	ţţ	Type up	Size ↓1	Date (Eastern Stan	dard Time) ↓î	
Logout	Showing 0 to 0 of 0 entries					Previous Ne	xt
	+ Add files + Add Folder O Start Upload Cancel	Clear			Upload Drag &	Drop on 衫 🥭 🚫 🄇	٥
	Global Economic Impact of Sub-Saharan Lithium Mining.docx			2.84 MB		Start O Cance	1

Produced by Enterprise Application Services Spring 2023 



- 4. Once the file has successfully uploaded, you will see a green status bar and the file listed under the folder.
- 5. You will also see the file under your upload history. You can choose to keep it or click Clear.

Nova Northern Virgini Community Colleg MyDRIVE File Sharing System	a Ho e	me Account	My Shared Files M	ly Student Site My Faculty	y Site 🕥
File Manager	Ø File 'Global Economic Impact of Sub-Saharan Lithium №	fining.docx' successf	fully uploaded		×
 Account My Shared Files My Student Site My Faculty Site 	 A y Home Folder - C Check All Delete C Rename New I Filter 	Folder		Show 1	 Unzip 0
C Logout	Name Go Up One Folder Global Economic Impact of Sub-Saharan Lithium Minir	Lt Type up	Size 11	Date (Eastern Standard Time) 1/3/2023 5:32 F	
	Showing 1 to 1 of 1 entries + Add files Add Folder Start Upload Can		2.04 MD	Previous 1	1 Next
	Global Economic Impact of Sub-Saharan Lithium Minin	g.docx		2.84 MB	Clear

English

Home | Account | My Shared Files | 😧





How to Delete Files

- 1. Open the folder where the file is stored.
- 2. To delete the file, highlight it by clicking the white space next to the file name, then select **Delete**.

Novial Northern Virgini Community Colleg MyDRIVE File Sharing System		Home Account	My Shared Files N	Iy Student Site My Faculty Site 🕥
🗮 File Manager	🔶 / - My Home Folder -			
Home	🕫 🗳 OCheck None 🗂 Delete 🖸 Rename 🚔 New Folder			🕃 Zip 🖌 Unzip
 Account My Shared Files 	Q Filter	Find		Show 10 V
My Student Site	Name	↓î Туре	Size 11 Dat	e (Eastern Standard Time) 🗍
My Faculty Site	🦂 Go Up One Folder	up		
C+ Logout	Global Economic Impact of Sub-Saharan Lithium Mining.docx	file	2.84 MB	1/3/2023 5:32 PM 🕞
	NOVA REQUEST FOR PORTFOLIO EVALUATION.pdf	file	136 KB	1/3/2023 6:20 PM 🕞
	Showing 1 to 2 of 2 entries			Previous 1 Next
	+ Add files + Add Folder O Start Upload O Cancel O Clear			Upload Drag & Drop on 💫 🕭 🎯 🥝
	NOVA REQUEST FOR PORTFOLIO EVALUATION.pdf		135.92 K	B S Clear
English	Home Ad	ccount My Shared File	s 😯	

Important Information:

- Everyone will see "- My Home Folder -" in the explorer window. Files will be automatically deleted from this folder if not accessed within 365 days.
- Uploads to "My Student Web Folder" will be automatically deleted after a period of 1 year.
- Uploads to "My Faculty Web Folder" will be automatically deleted after a period of 3 years.





How to Share Files Within MyDrive

1. You can share files in your "- My Home Folder –" with others by clicking the D icon to the right of the file name.

File Manager	1 - My Home Folder -					
Home	C Check All â Delete C Rename	💼 New Folde	9r		📴 Zip 🖌 Ur	nzip
 Account My Shared Files 	Q Filter	Find			Show 10	~
My Student Site	Name	.↓†	Туре	D Size ↓↑	ate (Eastern Standard Time) ↓î	
My Faculty Site	🛁 Go Up One Folder		up			1
C+ Logout	Global Economic Impact of Sub-Saharan Lithi	ium Mini	file	2.84 MB	1/3/2023 5:32 PM	C
	NOVA REQUEST FOR PORTFOLIO EVALUA	TION.pdf	file	136 KB	1/3/2023 6:20 PM	Ċ
	Showing 1 to 2 of 2 entries				Previous 1	Ne
	+ Add files + Add Folder • Start Upload	O Cancel	⊗ Clear	U	oload Drag & Drop on 🜔 🥭 🌀	0

Home | Account | My Shared Files | 😧

English





2. To get a shareable hyperlink to this file (i.e. post on Canvas), click the **Share** button.

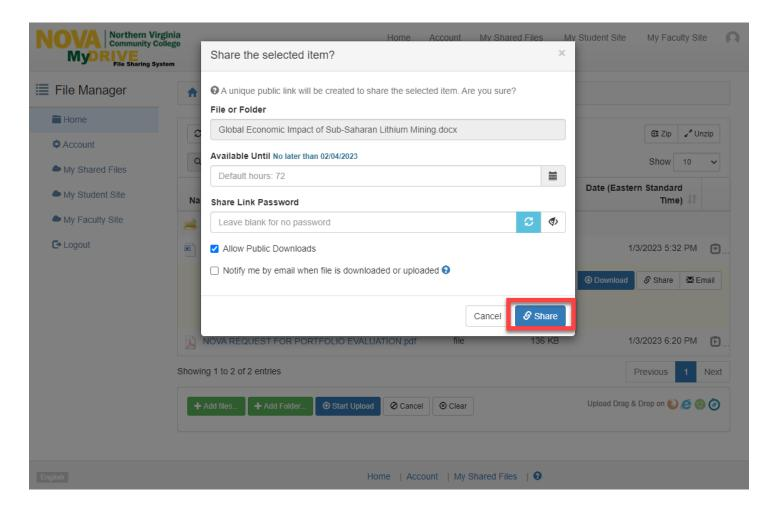
File Manager	↑ - My Home Folder -	
Home		
Account	C Check All Delete C Rename New Folder	⊕≣ Zip 2ª Unzip
My Shared Files	Q Filter	Show 10 🗸
My Student Site	Name 11 Type Size 11	Date (Eastern Standard Time) ↓î
My Faculty Site	🛁 Go Up One Folder up	
🕞 Logout	Global Economic Impact of Sub-Saharan Lithium Mining.docx file 2.84 MB	1/3/2023 5:32 PM
	New Window: Global Economic Impact of Sub-Saharan Lithium Mining.docx Last Modified: 2 days ago	● Download Share Email
	NOVA REQUEST FOR PORTFOLIO EVALUATION.pdf file 136 KB	1/3/2023 6:20 PM
	Showing 1 to 2 of 2 entries	Previous 1 Ne
	+ Add files + Add Folder O Start Upload O Cancel O Clear	Upload Drag & Drop on 衫 🥭 🌀 🙆

English

Home | Account | My Shared Files | 3



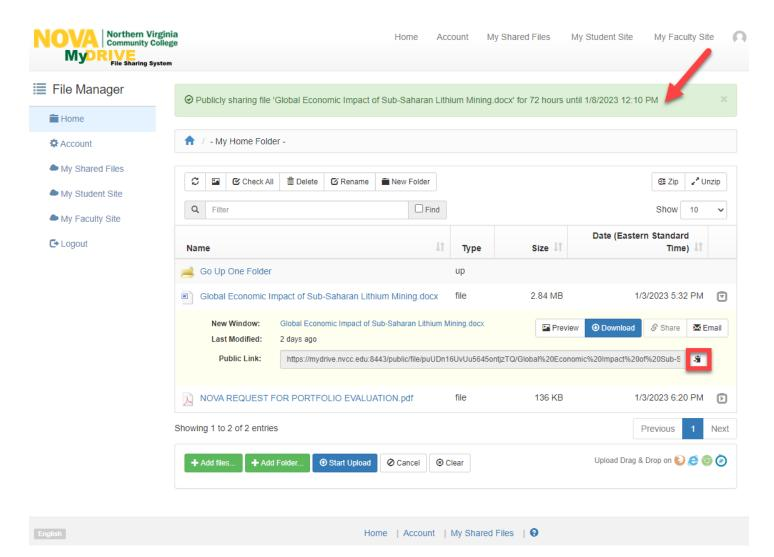
3. This link will be active for 72 hours unless you specify a different duration (maximum is 30 days). Password protection is optional. Set your preferences and click the **Share** button.







4. Once you click Share, you will see a confirmation status bar. To capture the public link, Click the ⁴ icon.





5. The public link is now copied. You may paste the link into a Canvas message or email to share it. Shared files are also located in the My Shared Files folder.

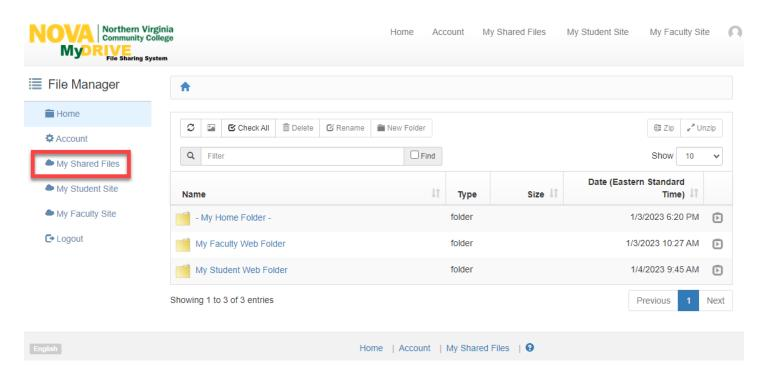
NOVA Northern Virgin Community Colleg MyDRIVE File Sharing System	
E File Manager	Publicly sharing file 'Global Economic Impact of Sub-Saharan Lithium Mining.docx' for 72 hours until 1/8/2023 12:10 PM
Account	1 / - My Home Folder -
 My Shared Files My Student Site 	Image: Check All Image: Delete Image: Check All
My Faculty Site C+ Logout	Name Jt Type Size Jt Date (Eastern Standard Time) Jt
	Go Up One Folder up Global Economic Impact of Sub-Saharan Lithium Mining.docx file 2.84 MB 1/3/2023 5:32 PM
	New Window: Global Economic Impact of Sub-Saharan Lithium Mining.docx Preview Download Share Email Last Modified: 2 days ago 2 days ago Impact of Sub-Saharan Lithium Mining.docx Impact of Sub-S
	NOVA REQUEST FOR PORTFOLIO EVALUATION.pdf file 136 KB 1/3/2023 6:20 PM Showing 1 to 2 of 2 entries Previous 1 Next
	+ Add files + Add Folder Image: Start Upload
English	Home Account My Shared Files 🚱





How to View and Edit Share Settings in MyDrive

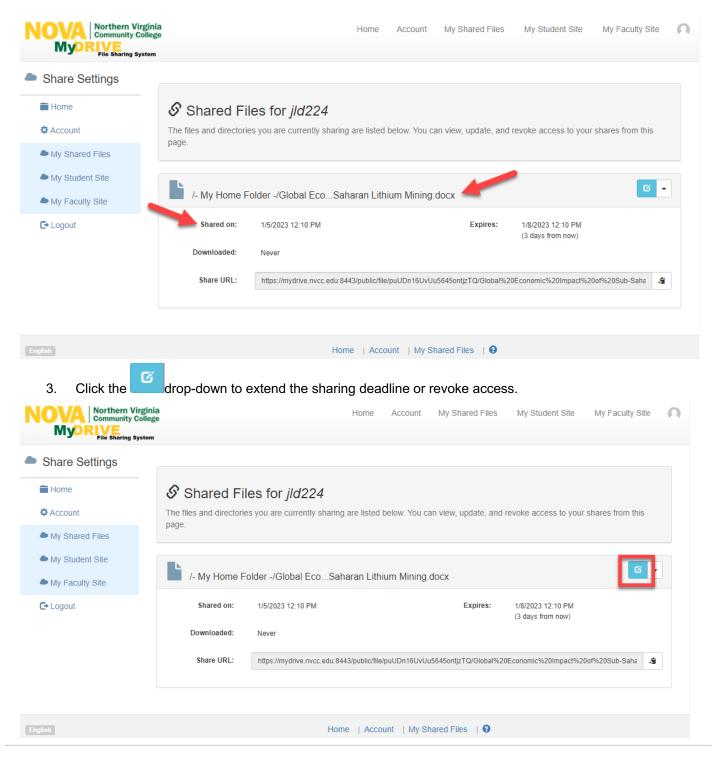
1. To see the list of files you're currently sharing, select **My Shared Files** from the left-hand menu.





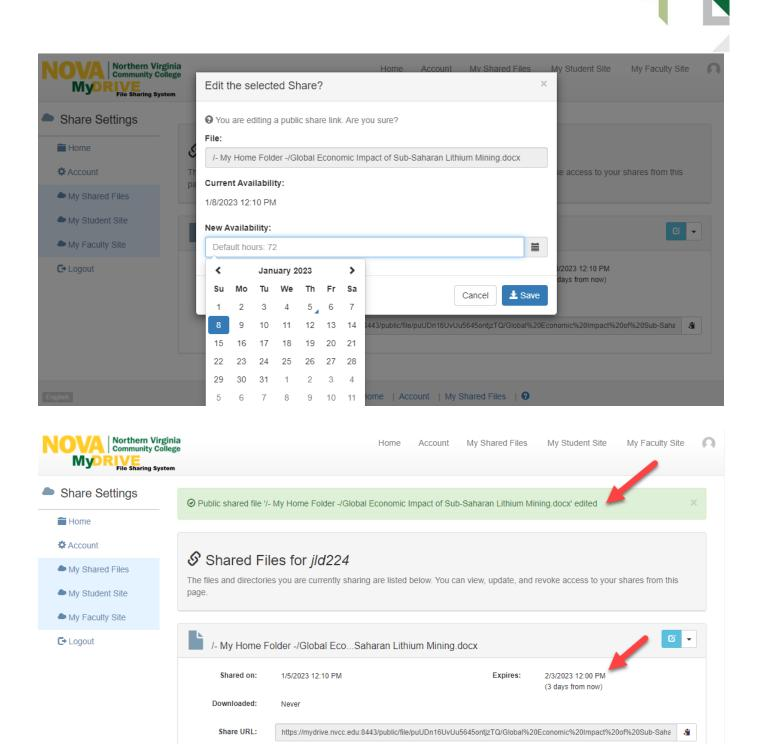


2. The file name, date shared, expiration date and download status are visible.



Produced by Enterprise Application Services Spring 2023





Home | Account | My Shared Files | 😯

Produced by Enterprise Application Services Spring 2023

English





How to View Your MyDrive Webpage

1. To view your published webpage, Students will click **My Student Site** and Faculty will click **My Faculty Site** in the left menu or in the header at the top of the page.

NOVA Northern Virgin Community Colleg MyDRIVE File Sharing System	ge Hone Ac	count My Shared Files	My Student Site My Faculty Site 🕥
File Manager	A		
 Home Account My Shared Files 	Image: Contract of the contra		Zip ✓ [*] Unzip Show 10 ✓ Date (Eastern Standard
 My Student Site My Faculty Site 	Name J1	Type Size ↓↑	Time) ↓î
	- My Home Folder -	folder	1/3/2023 6:20 PM 🕞
C+ Logout	My Faculty Web Folder	folder	1/3/2023 10:27 AM
	My Student Web Folder	folder	1/4/2023 9:45 AM
	Showing 1 to 3 of 3 entries		Previous 1 Next
English	Home Account	My Shared Files 9	

2. Your personal site URL is on the MyDrive console.

Students will use: https://student.nvcc.edu/Username

Faculty will use: https://Faculty.nvcc.edu/Username

- 'Username' will be replaced with your MyNOVA username.
- DO NOT use your full VCCS email address (abc1234567@email.vccs.edu), ONLY use the MyNOVA username (abc1234567).
- Example: <u>https://student.nvcc.edu/abc1234567</u>