City of Fairfax Education Profile 2024

NOVA	Total for-credit programs (2024-25)	Associate's degrees	Certificates	Career studies certificates	Non-credit/workforce programs & courses (2023-24)
Offers:	124	65	8	51	162

All data on this page is as of the 2023-24 academic year, unless otherwise specified. Some values may not sum to 100% due to rounding.

1,104 Total enrolled students

20.2% (NOVA region: 18.0%)

of high school graduates enrolled at NOVA (Fall 2023)

Gender of Enrolled Students (Credit Only)

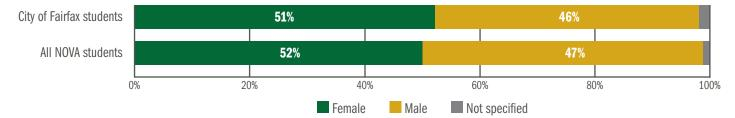


Dual enrolled students (Total savings to parents and students: \$260K)

86

Total NOVA graduates (2022-23 academic year)

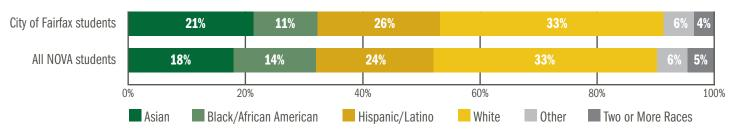
NOVA's Annandale Campus



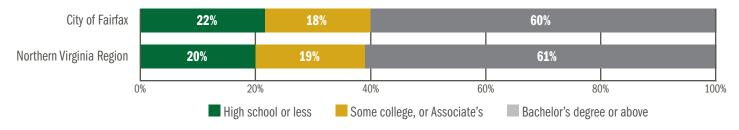
Race/Ethnicity of Enrolled Students (Credit Only)

Northern Virginia

Community College



Educational Attainment of Population Aged 25 Years and Over (2022)



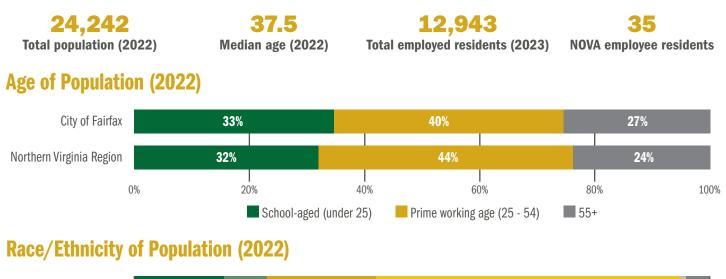
NOVA Office of Strategic Insights

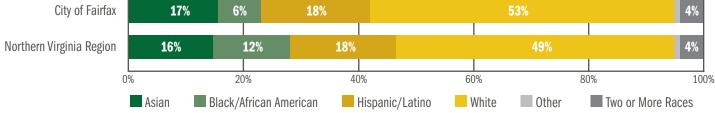
https://www.nvcc.edu/osi | osi@nvcc.edu

Sources: NOVA Office of Strategic Insights; NOVA Workforce; U.S. Census Bureau, 2018-2022 American Community Survey 5-Year Estimates..

City of Fairfax Workforce Profile 2024

NOVA's Annandale Campus





\$3.6 billion

Total GDP

\$149.9K GDP per capita

(NOVA Region: \$114.8K)

\$129K

Median household income (2022)

	Workers commuting in	Residents commuting out	Residential workers
City of Fairfax	96% of employed	92% of residents	4% employed / 8% of residents
Northern Virginia Region	33% of employed	29% of residents	67% employed / 72% of residents

2.4%

Unemployment rate (2023 average) (NOVA Region: 2.5%) **15,476** Total job postings (2023)

147 of employers s

Number of employers supported by NOVA Career Services team

Top 5 Employers by Total Job Postings (2023)

Employer	Total Postings (2023)	Home health care services	
Inova Health System	1,267	Automobile dealers	
George Mason University	486	Legal services	
GovClO	325		
Leidos	248	Investigation and security services	
ECS Services	204	Local government	

Sources: NOVA Department of Human Resources; NOVA Career Services; U.S. Census Bureau, 2018-2022 American Community Survey 5-Year Estimates; U.S. Census Bureau, LEHD Origin-Destination Employment Statistics, 2021; U.S. Bureau of Labor Statistics, Local Area Unemployment Statistics; Lightcast Analyst (2024.3 release).



Labor Market Intelligence – Office of Strategic Insights

Top 5 Concentrated Industries (2023)

www.nvcc.edu/lmi | novalmi@nvcc.edu